
F/PRIME State of Fintech 2024



State of Fintech Team



David Jegen Managing Partner, Tech Fund





John Lin Principal











Abdul Abdirah<u>man</u> Principal









Sarah Lamont Senior Associate







Amrit Ramesh Data Scientist







Zoey Tang MBA Associate







Email fintechindex@fprimecapital.com

Discussion: February 27th, 2024 at 1pm ET

Register Now

Contents

Summary	Page 4
II State of Fintech	Page 5
2024 Fintech Trends	Page 19
IV F-Prime Fintech Index	Page 20
V About F-Prime Capital	Page 30



Fintech in 2023: reg on, risk off

- The overall climate for fintech in 2023 was "reg on, risk off" with heightened scrutiny, rulemaking, and enforcement by regulators.
- In 2023, **public fintech companies found stability and many sectors started to recover** as they emphasized capital-efficient growth. Sub-sector **multiples were up 30% on average**, with lending & WAM leading the way.
- The public market correction is still rippling through private markets with fewer rounds, longer time between fundraises, and a high probability of significant shutdowns in 2024 and 2025.
- The F-Prime Fintech Index was up 114% in 2023. However, it is 60% off the 2021 peak.
 - Aggregate market cap reached \$573B by year-end, up from a \$389B trough (but down from a \$1.3T peak in 2021)
 - There were no new additions to the Fintech Index, but there were six delistings: one buyout and five companies removed based on our index <u>criteria</u>.

The big picture

- Ten years in, it's becoming clear where fintech startups have disrupted (e.g., software-based payments), been embraced (e.g., mobile banking), been outmaneuvered or outlasted (e.g., robo-advisors), and where impact of innovations are yet to be seen (e.g., generative Al).
- In aggregate, fintech companies have captured <10% of financial services revenue, yet many scaled private fintech companies are generating \$1B+ revenue, still growing rapidly, and expected to list in public markets.

We are optimistic as ever on the future of fintech - if you are building or investing here, <u>let's connect!</u>



2023 was the year of "regulation on, risk off" with heightened scrutiny, rulemaking, and enforcement by regulators

Banking

- OCC scrutinized BaaS and chartered bank relationships
- CFPB proposed <u>rules</u> to enshrine open data, limit overdraft fees, and eliminate some NSF fees

Crypto

- E.U. released detailed <u>regulatory</u> frameworks
- U.S. SEC continued "regulation" via litigation, and approved Bitcoin ETFs

Lending

- OCC focused on <u>BNPL</u> requirements around risk management, disclosure guidelines, and borrower safeguards
- Three states passed Early Wage Access legislation, with 10 more considering it

Payments

- Federal Reserve considering debit interchange reduction
- Under regulatory pressure, Zelle preemptively reimbursed consumers for fraudulent transactions

Proptech

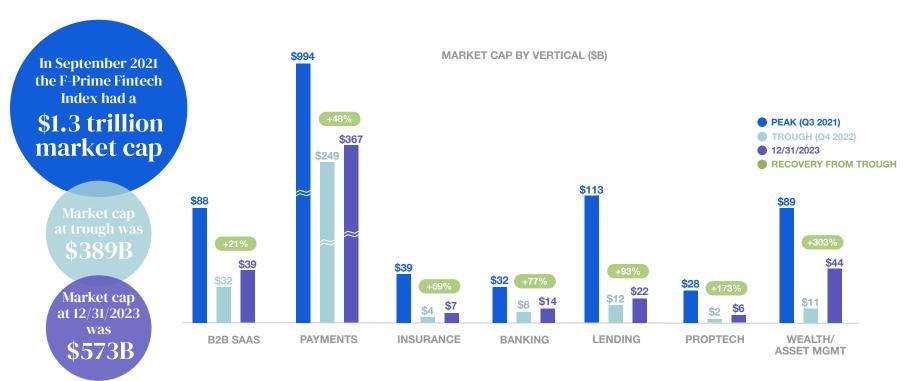
Landmark federal ruling on real estate broker <u>commissions</u>

Wealth management

- SEC requires more <u>disclosures</u> from private fund managers
- Dept. of Labor scrutinizes inclusion of crypto in retirement products



The public fintech correction found its floor and began to recover in 2023

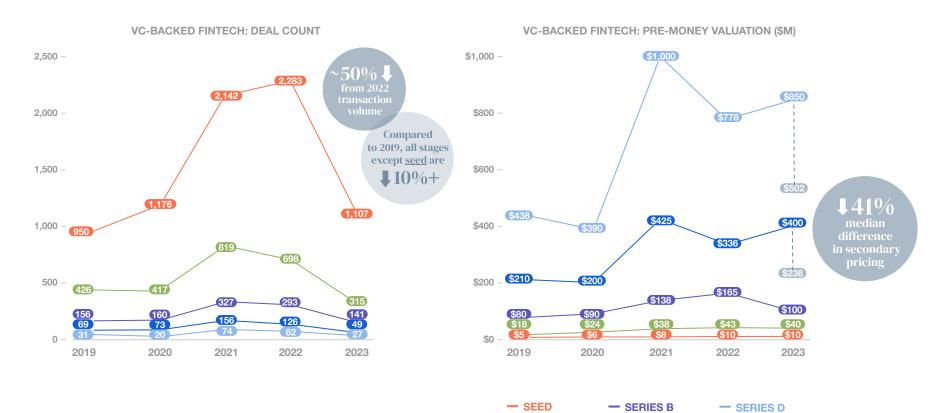


Source: S&P Capital IQ, F-Prime team analysis

^{*}Note: Totals in the chart do not equal 12/31/2023 Fintech Index market cap of \$573B and trough market cap of \$389B, as the analysis above excludes additions/removals for consistency purposes. Market capitalization of companies in the Index during the peak period was \$317B at trough and \$499B as of 12/31/2023.



In private markets, investment volume fell by ~50% and valuations trended down at most stages



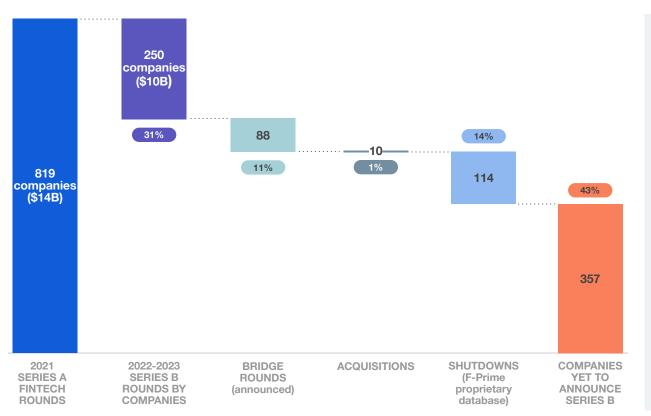
— SERIES A

- SERIES C

· · · SECONDARIES



Startups delayed raising capital for as long as possible, and we will see many challenging fundraises, distressed sales, and shutdowns this year



Sample Series A Shutdowns			
COMPANY	TOTAL RAISED	LAST ROUND VALUATION	
RECUR	\$85M	\$333M	
XANPOOL	\$63M	\$400M	
TESSERA	\$22M	\$300M	
ASTRALABS	\$34M	\$122M	
Koyo	\$25M	\$135M	
BF BESPOKE FINANCIAL	\$26M	~\$75M	
ALPHAFLOW	\$18M	\$68M	
FINLYNC	\$35M	\$64M	

Source: PitchBook, CB Insights, Carta, and F-Prime team analysis

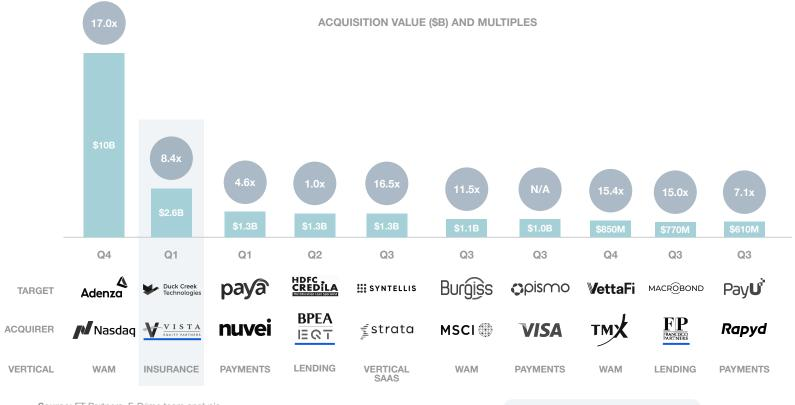


M&A activity also fell to its lowest level in five years



Source: FT Partners, F-Prime team analysis

Top fintech acquisitions of 2023



Source: FT Partners, F-Prime team analysis

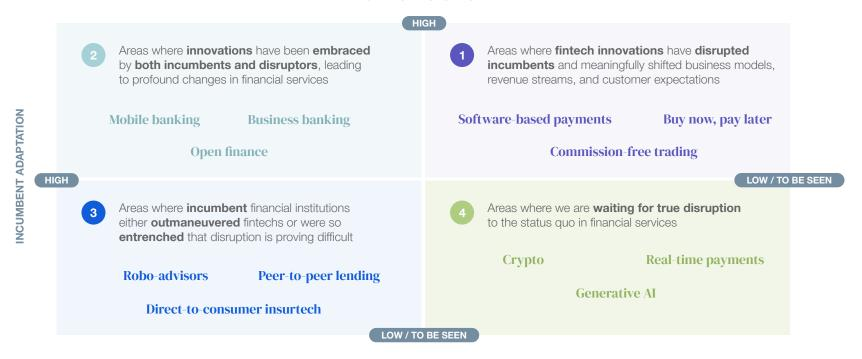
Note: All revenue multiples are approximate.

Note: The above list is of fintech disruptor acquisitions (excludes acquisition on incumbents).



Despite these headwinds, the impact of fintech startup innovations on financial services are indisputable and increasingly becoming clear

STARTUP DISRUPTION



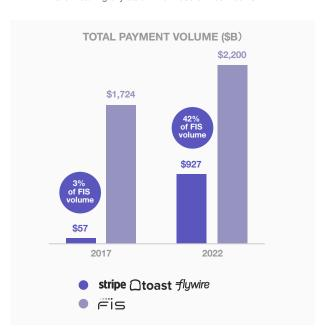




Startups have meaningfully disrupted payments, credit cards, and retail equity trading

SOFTWARE-BASED PAYMENTS

Stripe, Toast, and Flywire combined payment volumes have meaningfully eaten into those of incumbents



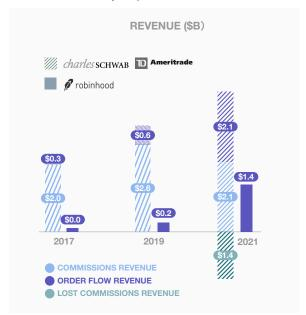
BUY NOW. PAY LATER

Consumers are carrying fewer cards and instead opting to finance purchases with Affirm and Klarna



COMMISSION-FREE TRADING

Robinhood won a new generation of investors with zero-fee trading, prompting incumbents to forgo some commission revenue in order to stay competitive







Both startups and incumbents have embraced innovation in banking and open finance

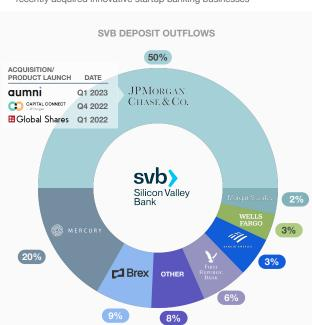
CONSUMER BANKING

Neobanks provided new front doors for consumers, and incumbents adopted some innovative features e.g., zero overdraft fees



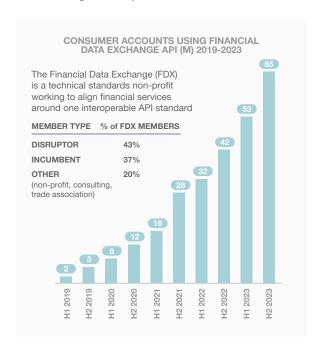
BUSINESS BANKING

Business neobanks Mercury and Brex benefited from SVB deposit outflows — though most flew to security in JP Morgan, which recently acquired innovative startup banking businesses



OPEN FINANCE

Both startups and incumbents alike appreciate the benefits of accessing consumer-permissioned financial data





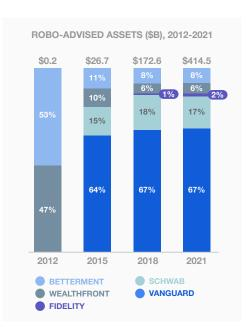


In several sectors, incumbents have outmaneuvered disruptors or proven resilient to disruption

ROBO-ADVISORS

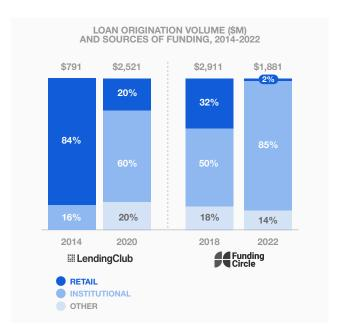
Vanguard was able to innovate before

Betterment and Wealthfront secured distribution.



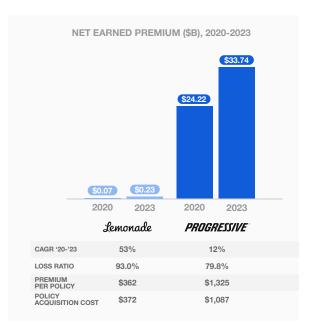
PEER-TO-PEER LENDING

P2P lenders set out to disrupt the traditional banking model, but retail sources of funding eventually dried up



DIRECT-TO-CONSUMER INSURTECH

Insurtech disruptors are winning on growth and CAC, but have not yet made a dent in incumbent premiums



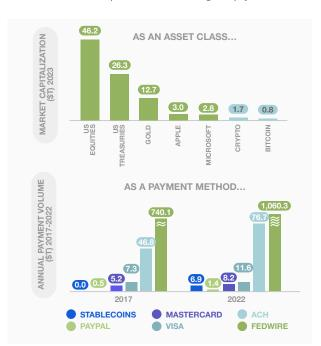




Crypto, generative AI, and real-time payments (in the US) have yet to meaningfully disrupt incumbents

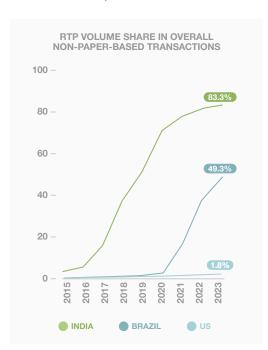
CRYPTO/BLOCKCHAIN

While crypto has had a volatile history as an asset class, stablecoin annual volume shows promise in its use as a global payment method



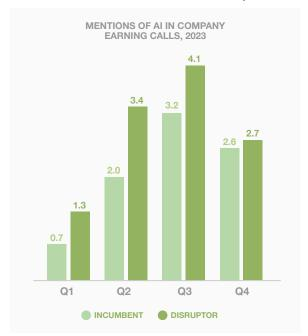
REAL-TIME PAYMENTS

It remains to be seen whether FedNow or RTP will see the same adoption as UPI in India or Pix in Brazil



GENERATIVE AI

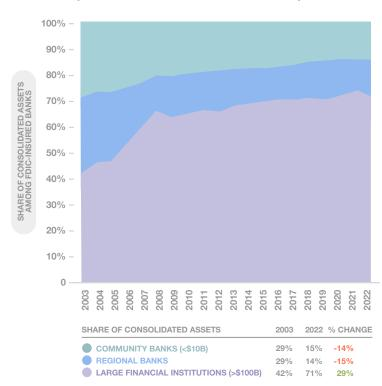
While incumbents have a data advantage and disruptors can move more quickly, Al is top of mind for both and there is no clear 'winner' yet



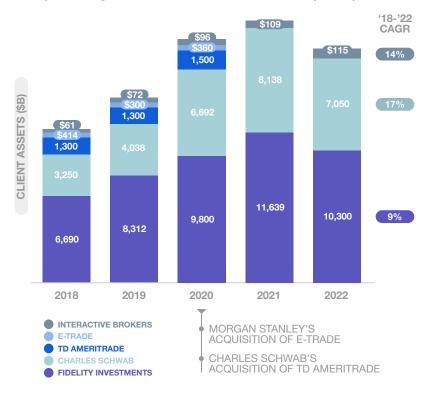


Despite the success of many disruptive startups, incumbents are doing just fine





Top brokerages added \$5.8T in client assets over past 5 years



Source: Company annual report, Capital IQ, Bloomberg, F-Prime analysis **Note:** Top 5 banks include JP Morgan, Citi, Bank of America, Wells Fargo, and Morgan Stanley.



With the race to implement AI intensifying, we see increased activity in proptech, banking, and insurtech to address the many manual processes in those verticals

ANNOUNCEMENT OF ALAPPLICATION (F-PRIME FINTECH INDEX COMPANIES)

ANNOUNCEME	NT OF ALAPPLICATION (F-PRIME FINTECH INDEX COMPANIES) No an	inouncement	yet — O-O-(Proportion of companies announced A
VERTICAL (# of fintech index companies)		PREDICTIVE AI B AI has been deployed for years, with typical applications focusing ictive analytics that can support use cases like "next best action"		is beginni	GENERATIVE AI Generative AI, powered by the new class of LLMs, ing to be implemented within the industry to generate novel content
	SHARE OF COMPANIES	EXAMPLE USE CASES	SHA	ARE OF COMPANIE	ES EXAMPLE USE CASES
PROPTECH (4)		Pricing (e.g., OpenDoor): Project pricing and streamline transaction process Home search / matching (e.g., Redfin): Match home based on user criteria			-Loan officer copilot (e.g., Redin): Streamline mortgage application processing -Listing enhancement (e.g., Compass, Redfin): Redesign listing photos and videos
BANKING (6)	p - e	Product recommendation (e.g., SoFi, MoneyLion, Nerdwallet): Enable bersonalized financial product recommendation Credit underwriting (e.g., Nubank): Streamline personal credit app. review Compliance / AML: Streamline KYC/KYB processes and identify client risk			-Bank agents copilot (e.g., SoFi, nCino): Streamline loan application review, memo generation, and approval processes
INSURANCE (6)	uı -I	Underwriting (e.g., Lemonade, EverQuote): Spot patterns & provide traceab nderwriting decisions Dynamic, real-time, predictive analytics (e.g., Clover Health): Assist doctorallyzing past medical record			-Claim management & automation (e.g, Oscar Health): Review cost procedures and confirm insurance logic -Personal Health assistant: Check coverage/deductibles automatically and share preventive care benefits
LENDING (4)		Underwriting (e.g., Upstart, Affirm): Automate loan approval and validation			No announcement yet
PAYMENTS (19)	tra	Fraud detection / prevention (e.g, Ayden, Wise Paypal): Monitor ansactions, detect fraudsters, and manage risks Dynamic, real-time, predictive analytics (e.g., Toast, Olo): Project live ustomer demand and quote order ready times			-Developer copilot (e.g., MercadoLibre, Marqeta): Increase developer efficiency -Customer onboarding (e.g., Marqeta): Streamline user navigation of documentation
WEALTH/ ASSET MGMT (4)		Order matching (e.g., Virtu financial): Connect retail brokers with IPO marke	ets		-Though fintech startups (e.g., Public) launched feature to streamline investment research, public companies have yet to announce application of Al



Many startup are also emerging to enable wider adoption of AI across fintech verticals

VERTICAL	PREDICTIVE AI	GENERATIVE AI
PAYMENTS	SPYDE TAPIX & Ballerine	
BANKING	MOSTLY•AI	Kasısto ♦vectari posh
WEALTH/ASSET MGMT	Quille AI GJIFFY.ai aiFlow ficc.ai Dendrite AI	TODGGLE ARKIFI paraplanner.ai Rose Al Brightwave Al Portrait Theia Insights (10) Dispatch Savvy
INSURANCE	Groundspeed Tractable snapsheet. Atidot ### Sprout.ai	PLANCK WINSURMI ZELROS Qumis Superial Sixfold
LENDING	♦ LoanSnap Stroctor of the strong	neetica Cascading Al
PROPTECH	plunk	Haven blackshark.ai TRESTLE CJitty
B2B SaaS	# COMPLIANCE.AI	Greenlite & Parcha Ttruewind Maya Al Basis Oscilar Hebbia Norm Ai FCB. ai



Fintech trends we are tracking in 2024

Payments tooling

With new rails, faster settlement times, and increasing need for reconciliation, payments teams are receiving purpose-built tooling

Al x professional services

Compelling early use cases in accounting, legal, and tax with LLM-powered wedge products

agentive A muse

lo black ore Harvey

Vertical APIs

Vertical SaaS tools will open their platforms to allow others to integrate actions and share real-time, industry-specific data

Propify Scanop

Digitization of wealth tech stack

Growth of independent advisors and the alternatives asset class drive the need for a better and more integrated tech stack

(v) Dispatch canoe

LEMONEDGE

73

Emerging markets fintech

Accelerated digital transformation combined with low penetration of financial services paves the way for vertical SaaS and fintech to serve fast-growing markets

¥tok∪ ∷iGlu parrot ⊗Tripitaca

Stablecoins

Stablecoins have a role in multiple valuable solutions including payment methods, volatility hedge, and investment products

Bridge







F-Prime Fintech Index



F-Prime Fintech Index Overview

The F-Prime Fintech Index comprises the following emerging financial technology companies. Criteria include capitalization, liquidity, growth rates, founding year and listing exchange.



49 Companies

\$573B Market cap

\$65B
Raised

4.8_X
Revenue multiple

15% LTM avg. revenue growth rate



After peaking at \$1.3T in late 2021, the F-Prime Fintech Index fell to \$389B before rebounding to \$573B in 2023



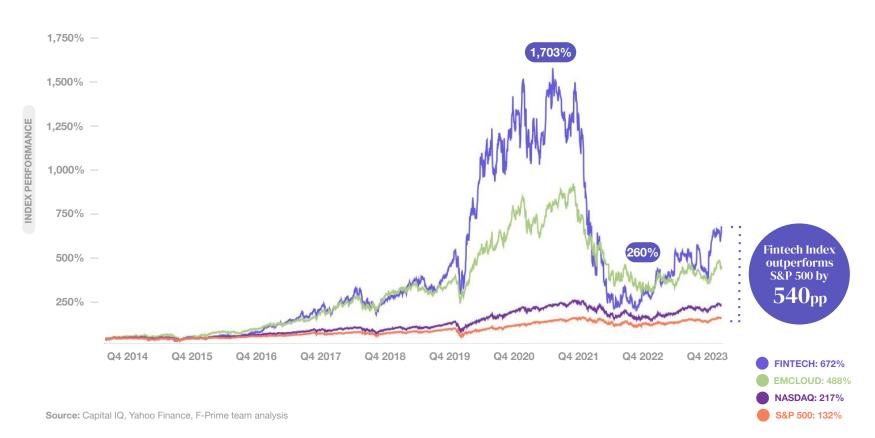
Source: Capital IQ, Yahoo Finance, F-Prime team analysis

Note: Due to the fact that the Fintech Index is market cap weighted, the performance in the next slide will be higher than the capitalization change above.



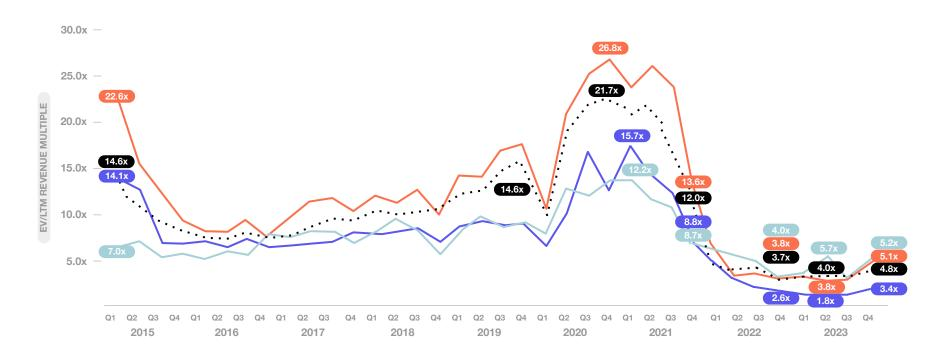


In 2023 the F-Prime Fintech Index was up 114%



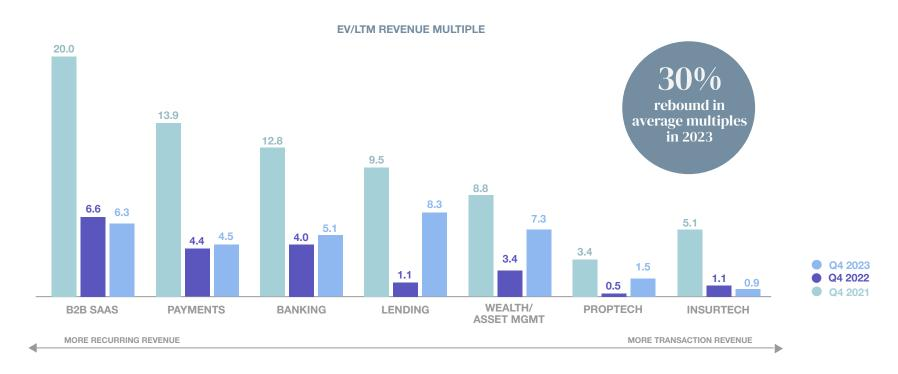


Public investors assigned high multiples to fintech companies in 2020 and 2021, but are now valuing companies below historical averages



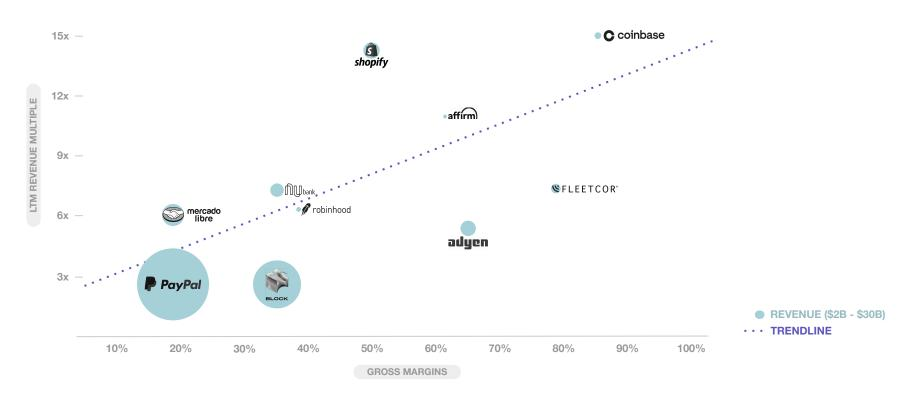


Almost every sector saw a modest recovery in valuation multiples



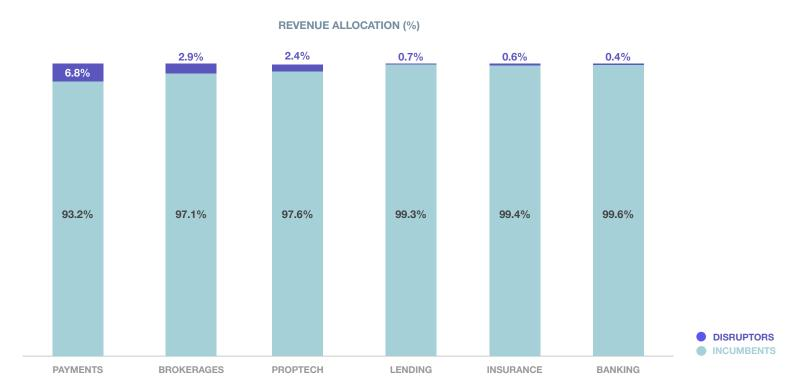


For now, public investors view high gross margins as an important driver of valuation



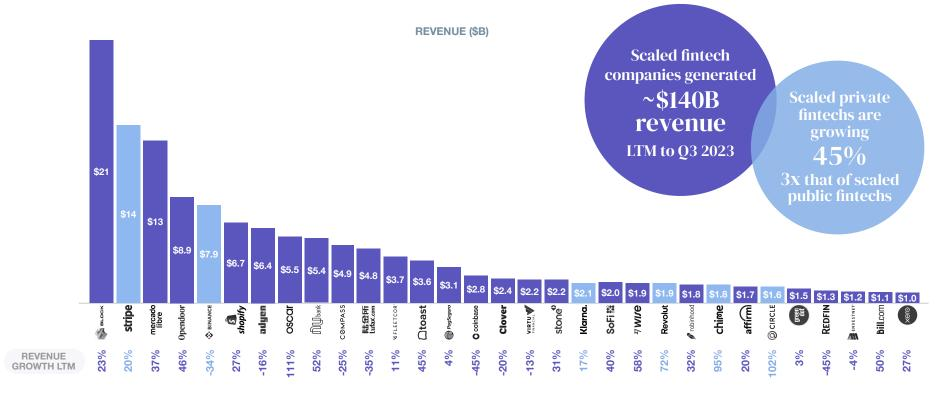


Fintech companies are capturing market share, but still have room to grow



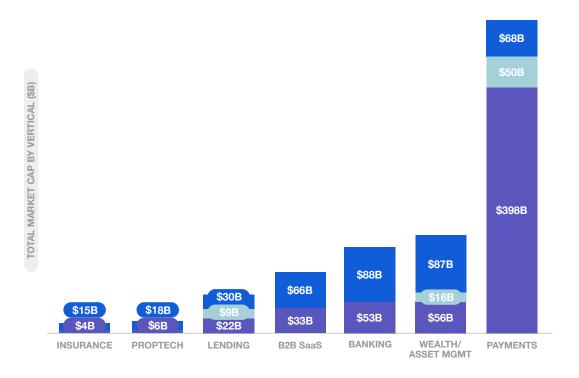


The last ten years produced many scaled fintech companies that are just getting going





After two years without a large fintech IPO, many sizable companies are now filing or considering going public




Source: PitchBook, TechCrunch, Capital IQ, F-Prime team analysis Note: Exited companies added to index after 3 months of trading in public markets. Valuation date: 12/31/2023

- **POTENTIAL FUTURE LISTINGS** ANNOUNCED/UPCOMING IPOS
- **FINTECH INDEX COMPANIES**

Filling & Announced Exits

COMPANY	VALUATION	FILING DATE
CIRCLE	\$8B	Q1 2024
APEX	\$5B	Q4 2023
stripe	\$50B	N/A
Klarna.	\$7B	N/A
lendbuzz	\$2B	N/A
FIGURE	\$3B	N/A

Potential Listing Candidates



⟨
⟨
⟨
⟨
⟨
⟨
⟩
⟩
checkout.com
⟩



DRIVE WEALTH





About F-Prime Capital

We create and invest in healthcare and technology companies that impact lives all over the world.

We have over 300 companies in our portfolio, including 30 that we started. Our global portfolio is spread across the Americas, Europe, Asia and Africa.

















































Note: Above listing is a sample of fintech portfolio companies in the F-Prime and Eight Roads funds.



F-Prime Technology Team



Abdul Abdirahman Principal



Amrit Ramesh Data Scientist



Ayla Schlosser Platform Director



Betsy Mulé Senior Associate



David Jegen Managing Partner



Gaurav Tuli Partner



Henry Trapnell Industry Networks Director



Jillian Enos Financial Sr. Director



John Lin Principal



Quinten Dol Marketing Manager



Rachel Feely-Kohl VP, Community & Platform



Rocio Wu Principal



Sanjay Aggarwal Venture Partner



Sarah Lamont Senior Associate



Shervin Ghaemmaghami Operating Partner